FirePro.

Technical Prospectus





FirePro Technical Prospectus Contents

ntroduction04
Sustainable Future, Now
Reinventing Fire Suppression
Guidance for Use & Protection Methods09
FirePro Unit Technology10
FirePro Benefits & Advantages
The FirePro Product Range
Modular Fire Detection & Extinguishant Controllers
Total Flooding Pre-Engineered System Design
System Layout for Room Total Flooding
FirePro System Installations
ndicative Applications
Certificates & Standards
Clients
Global Network

FirePro.

Introduction

At FirePro we design and manufacture modular, efficient and effective fire suppression systems which employ the patented FirePro Solid Compound at the core of their technology.



Our pre-engineered systems are designed, tested and certified according to the most stringent international standards and protocols. For over 20 years, FirePro is commissioned to safeguard key assets across a portfolio of prestigious customers, in more than 110 countries around the globe. FirePro's state of- the-art R&D division and Manufacturing facilities are Headquartered in Europe.



Sustainable Future. Today.

Fire suppression systems backed by research, committed to people and the environment.



Environmentally Conscious

The FPC solid condensed aerosol forming compound, developed after many years of R&D uses naturally occurring Potassium Salts considered to be safe both for people and the environment. Our dedication to Green and Sustainable Technologies is attested by the number and quality of International Certifications, Listings and Type Approvals.





Zero Ozone Depletion

Condensed aerosol technology for use in firefighting, gained increasing recognition as an alternative and acceptable substitute for CFCs which were banned, following the Montreal Protocol due to their negative impact on the environment and Ozone layer.

In our efforts to contribute towards humanity's sustainable development goals, we focused on Green Technologies. As a result, our products are manufactured using selective and environmentally friendly materials, that can be recycled even at the end of the product life cycle.

FirePro is considered to be ozone friendly as it contains no CFC's and is SNAP Listed (Significant New Alternative Policy) according to the EPA* (U.S. Environmental Protection Agency).

*The official EPA document, issued by the Federal Register, is available at Vol. 71, No.187/ Wednesday, September 27, 2006 / Rules and Regulations.

6 Technical Prospectus





Zero Global Warming Potential

The FPC solid condensed aerosol forming compound does not contain any substances that contribute to global warming, such as those found in other agents e.g. fluorinated gases* used for industrial applications which are banned or are in the process of being banned according to the regulation (EU) No 517/2014 of the European parliament and of the Council, due to their negative impact on the environment.

Note: Fluorinated gases ('F-gases') are a family of man-made gases used in a range of industrial applications. Because they do not damage the atmospheric ozone layer, they are often used as substitutes for ozone-depleting substances. However, F-gases are powerful greenhouse gases, with a global warming effect of up to 23,000 times greater than carbon dioxide (CO₂), and their emissions are rising rapidly.

*Similar to ones typically found in Sulphur Hexafluoride (SF6), Hydrofluorocarbons such as HCFC, HFCs (23, 32, 41, 43-10mee, 125, 134, 134a, 152a, 143, 143a, 227ea, 236cb, 236ea, 236fa, 245ca, 365mfc) and Perfluorocarbons PFCs





Green Policies

FirePro has been assessed and certified as per GEN (Global Eco-Labelling Network) Green Standard and has been granted the Green Label Certificate.



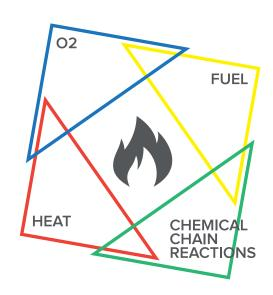
ISO 9001: 2008 and ISO 14001:2004 Certified

FirePro products are manufactured according to strict international standards and requirements regarding quality and environmental management procedures. FirePro maintains ISO 9001:2008 certification and ISO 14001:2004 certification issued by DNV GL.

Our clients can trust that FirePro is committed to actively minimize the environmental impact of its manufacturing processes, products and services, as part of our Corporate Social Responsibility.

Reinventing **Fire Suppression**

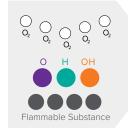
FirePro technology extinguishes fire by inhibiting the chain reactions on a molecular level.



Typical fire suppression agents use one or a combination of the following methods to suppress a fire:

Fire Suppression Methods	Description of Method	Commonly used Technologies
Heat Absorption	Fire is suppressed using the indirect method of temperature reduction.	Water based & Gaseous agents
Oxygen Depletion	Fire is suppressed using the indirect method of oxygen depletion. This entails the reduction of the concentration levels of oxygen causing the suffocation of fire.	Inert gaseous agents
Chemical Inhibition	Fire is suppressed using the direct method of acting on the flame free radicals and interrupting the chemical chain reactions on a molecular level.	Condensed Aerosols

Action of FirePro Extinguishing Agent









A minimum of three factors are needed for fire and they are:

- Oxygen
- A flammable substance
- An ignition temperature

Fire is nothing other than a chemical reaction in which the substances O, H and OH sustain the chain reaction.

FirePro will be activated electrically or by thermal actuation means:

The aerosol released contains potassium compounds that initiate both (A) a physical and (B) a chemical reaction with the fire.

REACTION A: PHYSICAL ACTION

A certain amount of energy is needed for the chemical reactions to take place. The required amount of energy is supplied by the abundance of energy present in the flame.

REACTION B: CHEMICAL ACTION

There are certain reactions between atoms and parts of unstable molecules (radicals), which take place in rapid succession in the flame during combustion. Unstable radicals try to become stable and undergo a number of reactions. A hydroxide (OH) is an unstable radical that also provides for the chain reaction of fire. The potassium obtained from the discharge of the potassium compounds

reacts during combustion with the free radicals of unstable hydroxides and forms potassium hydroxide (KOH), which is a very stable compound. In this phase the chain reaction of the free radicals stops and the flame goes out. KOH reacts further in the presence of CO₂ and forms again K₂CO₃.

There are also other reactions that take place during the extinguishing that ensure that the end product is not harmful to humans, environment and matter.



FirePro offers pre-engineered, total flooding certified solutions for class A, B, C & F fire hazards.

(according to European Standard EN-2)

DEFINITION OF TOTAL FLOODING ACCORDING TO NFPA2010:

As per section 3.3.27 of NFPA2010, a total flooding extinguishing system is a system arranged to discharge an extinguishant into an enclosure to achieve a uniform distribution of that extinguishant, at or above the design application density, throughout the enclosure volume.

SCOPE OF APPLICATIONS

I. Large Enclosures

(Any Room Irrespective of Volume) e.g.: Electrical rooms, Transformer rooms, Storage, Generator rooms, Archives.

FirePro condensed aerosol fire extinguishing units, can provide fire suppression for large enclosures of any volume, due to their modular nature.

The main consideration when using FirePro units in total flooding system installations, is the dynamics of aerosol distribution.

To ensure rapid and even distribution of the aerosol in the protected volume the positioning of the units needs careful study that takes into account also the layout of and where other objects are placed in the enclosure.

II. Small Enclosures

(Electrical Panels / Cabinets)

The FirePro range includes some of the smallest autonomous and automatic fire extinguishing systems, which are used to protect, internally

small enclosures such as electrical panels or other power utilizing devices/equipment, which is often where fire initiates.

Small enclosure protection is becoming increasingly of importance in the world, due to the high sensitivity and high asset value of today's equipment. For this reason, it is imperative, that any fire occurring in such applications (small enclosures) is extinguished locally at an early stage, preventing its escalation, and restricting it from causing any further damages.

III. Manual Units

FirePro manually activated models can be used to suppress fire from a distance, quickly and effectively, especially in areas where access is restricted.

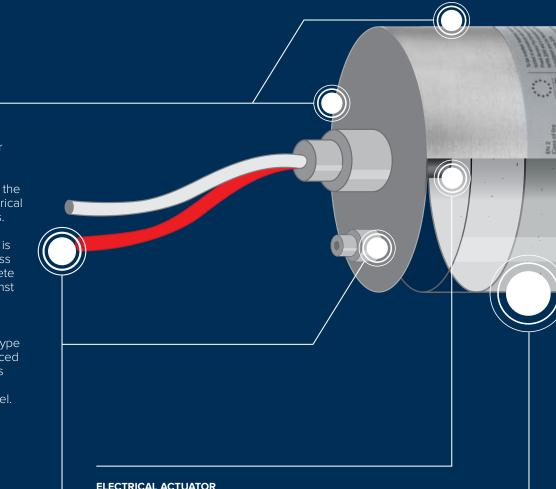
This solution is utilized mainly by fire professionals, in cases where the fire source is not possible to be reached, reducing its intensity by providing instant/partial suppression to facilitate the approaach of the rescue services.

FirePro Unit **Technology**

EXTERNAL UNIT HOUSING

Forms the outer shell of the unit and also accommodates the activation (electrical & thermal) ports. The housing of cylindrical units is made of stainless steel for complete protection against corrosion.

Note: The box type units are produced in both stainless steel and red coated mild steel.



ELECTRICAL ACTUATOR

Upon detection of a fire the releasing panel sends an impulse of electrical energy to the electrical actuator that acts as an electric heating element to initiate the transformation of the FPC Compound into aerosol.

ACTIVATION PORTS

Each FirePro unit comes with two types of activation ports (thermal and electrical) thus providing the engineering option to utilize one or more activation device depending on application.


FPC SOLID COMPOUND

The patented solid condensed aerosol forming compound has a certified lifetime of up to 15 years and found to withstand temperatures of up to +250°C

Technical Prospectus

A FirePro condensed aerosol unit has a metallic casing that contains the:

- i) FPC Solid Compound
- ii) Electrical Activator
- iii) Cooling Material



NATURAL CERAMIC COOLANT

High quality alumina ceramic spheres act as both a cooling media (due to their high conductive nature) but also as a filter (any coarse aerosol particles shall be trapped within).

housing.

FirePro Benefits

FirePro systems are ideal for both conventional and non-conventional applications that were once considered by other technologies to be technically or financially challenging.



Certified 15-year Product Life



CFC-free



Halon Alternative



HFC-free



Non-Pressurized



Zero Ozone Depletion Potential



Zero Global Warming Potential

Advantages

FirePro offers numerous advantages to all stakeholders (designers, installers and clients) defining it as a desirable system which earns wide acceptance from both clients and engineering societies.

FIREPRO TECHNOLOGY ADVANTAGES:

- Effective and efficient
- Pre-engineered
- · Reduces the environmental footprint
- · Low cost of ownership
- Fortune 500 Clients
- Installations in 110 countries
- EU and US certified and approved

SPECIFIER'S CONSIDERATIONS:

- · Easily retrofitted
- Modular and adaptable
- · Simple design calculations
- Synergy of protection methods
- No over-pressure considerations
- Stand alone or connectable to detection
- Full compliance to international standards

INSTALLER'S CONSIDERATIONS:

- Light and easily transportable
- · No bulky equipment involved
- No over-pressure mechanisms
- · No piping, cylinders or nozzles
- Minimal component requirements
- No threat posed during installation
- Fast and easy installation procedure

END USER'S CONSIDERATIONS:

- Financially sensible
- Rapid commissioning
- Unobtrusive maintenance
- Minimal space requirements
- · Comprehensive fire protection
- · Minimization of collateral damage
- · Avoidance of undue business downtime

FireProGenerator Units

FirePro condensed aerosol units are made of the highest quality materials, certified for a shelf life of 15 years and are listed/certified by UL, ULC, BSI, KIWA and other notified Bodies.

The FirePro product range includes units of various sizes starting from the smallest 20gr unit to the largest 5700gr (gr refers to the weight of the FPC solid compound within the unit). The units can be used either alone, in multiples or in combination to protect from fire the smallest volumes such as electrical panels (internally) to the largest volumes of warehousing, power generation plants and more (total flooding).

A unique feature of each FirePro unit is the dual mode (thermal and electrical) of activation.

FirePro units are integrated by using an advanced range of control & indicating panels and a state-of-the-art thermo bulb self-activating devices (otherwise known as stand-alone systems) that operate in the absence of electrical power.



FP20

Gross Weight (g): 310 Mass of FPC Compound (g): 20 Dimensions (mm): Height: 165 / Ø: 32



FP40

Gross Weight (g): 610
Mass of FPC Compound (g): 40
Dimensions (mm):
Height: 140 / Ø: 51



FP80

Gross Weight (g): 870 Mass of FPC Compound (g): 80 Dimensions (mm): Height: 185 / Ø: 51



FP100

Gross Weight (g): 1370 Mass of FPC Compound (g): 100 Dimensions (mm): Height: 155 / Ø: 84



FP200

Gross Weight (g): 1630 Mass of FPC Compound (g): 200 Dimensions (mm): Height: 185 / Ø: 84



FP500

Gross Weight (g): 2850 Mass of FPC Compound (g): 500 Dimensions (mm): Height: 295 / Ø: 84



FP1200

Gross Weight (g): 10900 Mass of FPC Compound (g): 1200 Dimensions (mm): 216X300X167



FP2000

Gross Weight (g): 15500 Mass of FPC Compound (g): 2000 Dimensions (mm): 300X300X185



FP3000

Gross Weight (g): 16300 Mass of FPC Compound (g): 3000 Dimensions (mm): 300X300X185



FP4200

Gross Weight (g): 25000 Mass of FPC Compound (g): 4200 Dimensions (mm): 300X300X300



FP5700

Gross Weight (g): 26400 Mass of FPC Compound (g): 5700 Dimensions (mm): 300X300X300



Manual Units



FP1000M

Gross Weight (g): 2240 Mass of FPC Compound (g): 1000 Dimensions (mm): Height: 200 / Ø: 84

FP500M

Gross Weight (g): 1910 Mass of FPC Compound (g): 500 Dimensions (mm): Height: 150 / Ø: 84

FP200M

Gross Weight (g): 1800 Mass of FPC Compound (g): 200 Dimensions (mm): Height: 150 / Ø: 84

Modular Fire Protection Controllers



FPC-1

The FirePro FPC-1 Fire Protection Controller provides monitoring, detection and automatic extinguishing of a fire in an enclosure using the self contained rate of rise heat sensor or linear heat detection cable and FirePro Aerosol units.

Two outputs are provided for the connection of FirePro Aerosol units and disconnection of any of these will announce a fault condition.

Open collector contacts are available to signal fire, fault and power conditions to other monitoring equipment. The FPC-1 is powered by 4 batteries 1.5V.

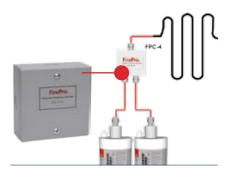


FPC-2

The FirePro FPC-2 Fire Protection Controller provides monitoring, detection and automatic extinguishing of a fire in an enclosure using linear heat detection cable or automatic smoke detectors and FirePro Aerosol units.

Four outputs are provided for the connection of FirePro Aerosol units and disconnection of any of these will announce a fault condition.

Volt-free contacts are available to signal fire and fault conditions to plant or other monitoring equipment. The FPC-2 requires an external 24V DC power supply backed with batteries capable of delivering 3A.



FPC-4RM

The FirePro FPC-4R Fire Protection Controller provides detection and automatic fire extinguishing in an enclosure with the use of a linear heat detector cable and up to two FirePro units.

Volt free contacts are available to signal fire conditions to plant or other monitoring equipment. The FPC-4RM powered by a 3V CR2 battery.



FPC-5

The FirePro FPC-5 Fire Protection Controller, attached to a FirePro unit, provides detection and automatic fire extinguishing in an enclosure with the use of a bimetallic sensor or linear heat detector cable. It is powered by a 3V CR2 battery.



GTN-25

Magnets substitute the bolts necessary for installing/fixing the cylindrical FirePro fire extinguishing condensed aerosol units.

The GTN-25 magnet can be used with the brackets for all cylindrical models.

Bulb Thermal Actuator (BTA) - Mechanical Protection Controller

The FirePro BTA controller allows detection and automatic fire extinguishing in an enclosure with the use of a Bulb thermal sensor at a pre-selected temperature.



Total FloodingPre-engineered System Design



Our Design Principles

The primary objective of fire protection is to safeguard human life, valued assets and the environment from the catastrophic effects of fire.

FirePro protects any enclosure irrespective of volume, and in compliance with the local fire legislation, standards and norms.

Design calculation methods are described in detail, in engineering guidelines such as NFPA 2010, ISO 15779:2011, CEN/TR 15276 and IMO Circular MSC.1/Circ.1270.

A FirePro total flooding system design, includes the following parameters:

- The class of the fire hazard.
- The potential sources of fire within the zone.
- The enclosure volume.
- The internal layout and content of zone.
- Possible openings of the enclosure.



Proper Positioning of the System Units

As a result of the design parameters, the total mass of FirePro FPC solid compound required for total flooding is calculated, using specially designed software. Based on this, the type and number of FirePro units and other system components are selected to create a fully integrated solution (see page 18).

It is at the discretion and experience of the designer to position the FirePro generators in such a manner to achieve the most efficient total flooding action (always complying with FirePro guidelines as described in the User Manuals).

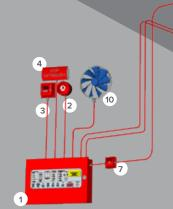
Maintenance

Periodic maintenance of FirePro systems performed by certified and qualified personnel, is relatively simple and time/cost effective. This process does not include any cost intensive procedures (e.g. hydrostatic tests or agent refiling) commonly required by other conventional fire suppression systems.

Note: All installations, maintenance and replacement of discharged units is carried out by authorized personnel only.

Typical System Layout for Room

Total Flooding



Basic System Components Required

- 1. Extinguishing Panel
- 2. 1st First Stage Sounder (Fire Alarm Bell)
- 3. 2nd Stage Sounder (Horn Strobe)
- 4. Gas Release Sign
- 5. Panel input Zone 1. Smoke Detector
- 6. Panel input Zone 2, Heat Detector
- 7. System Isolation Switch
- 8. Sequential Activator
- 9. FirePro Unit
- Connection port to shut off extractor far or close fire dampers

Note:

- FirePro offers system components
 according to the application (both for Land
 or Marine environments) in compliance
 with the local and international regulations,
 standards and norms
- II. Please refer to our product catalogue available online, for the complete list of FirePro system components.
- III. FirePro extinguishant control panels, can be integrated with the most commonly used addressable fire detection systems, broadly available in the international market

Designing a FirePro total flooding system is simple and according to the formula illustrated below:

$$m(g) = V(m^3) * d_a (g/m^3) * f_a$$

$$m(g) = V(m^3) * EAD (g/m^3) * SF * f_a$$

m(g) Agent mass

V(m³) Protected volume

 $d_a(9_{/m^3})$ Design application density

 $d_a(9_{/m^3})$ EAD * SF

EAD (g_{m_3}) Extinguishing application density

SF Safety factor (30%)=1.3

f_ Additional design factors

THE ABOVE DESIGN FORMULAS ARE ACCORDING TO NFPA2010 STANDARD.

FirePro Sample **Installations**

















Indicative Industries & Applications




FirePro Systems are used in applications where pressurized storage systems are not feasible or economically viable.









International Certificates & Standards

FirePro holds the highest number of certificates, approvals and test reports compared to other condensed aerosol fire extinguishing technologies.

Condensed Aerosol Technology Standards:



Organization

International Organization for Standardization

Standard

ISO 15779:2011



Organization

International Maritime
Organization

Standard

IMO: MSC.1/Circ.1270



Organization

European Committee for Standardization

Standard

CEN/TR 15276



Organization

National Fire Protection Association

Standard

NFPA 2010



Organization

UL - Underwriters Laboratories INC.

Standard

UL 2775



Organization

KIWA NV

Standard

BRL-K23001/04



Organization

Standards Australia

Standard

AS 4487-2013



Organization

GOST - Russian Quality Standards

Standard

GOST R 51046-97 Fire Engineering Generators of extinguishing aerosol



Organization

KFI - Korea Fire Institute

Standard

Guideline for the Automatic Condensed Aerosol Fire Extinguisher

FirePro technology Listings & Approvals:

FOR LAND APPLICATIONS:



Organization

UL - Underwriters Laboratories

Certification Protocol

UL 2775 - Fixed Condensed Aerosol Extinguishing Units

Reference

FWSA.EX6960



Organization

ULC - Underwriters Laboratories of Canada

Certification Protocol

ULC/ORD-C2775-12 Fixed Condensed Aerosol Extinguishing Units

Reference

FWSAC.EX6960



Organization

BSI - British Standards Institution

Certification Protocol

BRL-K23001/04 Aerosol Generating Fire Extinguishing System Units

Reference

Kitemark License Number KM 547633



Organization

KIWA NV

Certification Protocol

BRL-K23001/04 Aerosol Generating Fire Extinguishing System Units

Reference

Product Certificate K21774



Organization

CSIRO - Commonwealth Scientific & Industrial Research

Certification Protocol

AS 4487-2013 & UL 2775 Fixed Condensed Aerosol Extinguishing Units

Reference

ActivFire Certificate of Conformity afp-2286



Organization

CNBOP PIB - Scientific & Research Center for Fire Protection

Certification Protocol

CEN/TR 15276-1:2009 Condensed Aerosol Fire Extinguishing Systems

Reference

Certificate of Conformity NR. 4/2015



Organization

KFI - Korea Fire Institute

Certification Protocol

Guideline for the Automatic Condensed Aerosol Fire Extinguisher

Reference

Sogong 15-23-1



Organization

GOST - Russian Quality Standards

Certification Protocol

GOST R 51046-97 Fire Engineering Generators of extinguishing aerosol

Reference

GOST TP 1389534



Organization

Global Mark

AS 4487-2013

Certification Protocol

Condensed Aerosol Fire Extinguishing Systems

Reference

42783209BA28F38F CA257F5B00152E55



FOR MARINE APPLICATIONS:



Organization British Standards Institution

Description

Wheel Mark in Compliance with MED 2014/90/EU

Reference

BSI/A.1/3.46/560436 Module B & BSI/MED/ PC/560437 Module D



Organization

ABS - American Bureau of Shipping

Certification Protocol

IMO MSC.1/Circ.1270 -UL 2775

Reference

Product Design Assessment 14-GE1148171-PDA



Organization

BV - Bureau Veritas **Certification Protocol** IMO MSC.1/Circ.1270

Reference

Type Approval Certificate 31670/A2 BV



Organization

RINA

Registro Italiano Navale

Certification Protocol

IMO MSC.1/Circ.1270

Reference

Type Approval Certificate FPE291612CS



Organization

RS - Russian Maritime Register of Shipping

Certification Protocol

IMO MSC.1/Circ.1270

Reference

Type Approval Certificate 16.00094.279



Organization

European Certification Bureau B.V.

Reference

Certificate of Compliance No. 15031995



Organization

United Kingdom Maritime & Coastguard Agency Reference

Certificate of Inspection & Test MS 22/3/910



Organization

Australian Marine Safety

Reference

TE: AFP 07 09 23 ltr



Organization

Danish Maritime Authority

Reference

Type Approval Certificate 199925855



Organization

Hellenic Register of Shipping

Reference

4232/9



Organization

Netherlands Shipping Inspectorate

Reference

IVW-06KU00014



Organization

Icelandic Maritime Administration

Reference

506.001.02



Organization

Swedish Maritime Administration

Reference

070202-04-15563



Organization

Norwegian Maritime Authority

Reference

200416148-9/556



Organization

New Zealand Register of Ships

Reference

CSM 07020-03

"FirePro's complete system solutions, bespoke service and superior quality provide a measurable advantage."

Our systems are trusted by **industry leaders** around the world

























□-BASF





































We are proud to present a Global Distribution Network of selected Partners that we like to call family. Our Partners have the technical expertise and resources to serve each geographic area of responsibility with speed, quality and effectiveness.

EUROPE Albania Belgium Bulgaria Croatia

Cyprus Czech Republic

Denmark Estonia Finland

Greece Hungary Iceland

France

Ireland Italy Kosovo Luxembourg

Malta Netherlands

Norway Poland

Portugal Romania

Serbia Spain Sweden

Switzerland

Turkey

United Kingdom

AMERICAS

Argentina Brazil Canada Chile Colombia Mexico Peru Uruguay U.S.A.

GULF & MIDDLE EAST

Bahrain Iran Iraq Jordan Saudi Arabia Lebanon Oman Qatar Syria UAE

ASIA & OCEANIA

Australia
Bangladesh
Georgia
Hong Kong
India
Indonesia
Malaysia
New Zealand
Philippines
Singapore

South Korea Taiwan Thailand Vietnam

AFRICA

Egypt Kenya Morocco Nigeria South Africa Sudan Tunisia

Global Headquarters

6 Koumandarias Str. Tonia Court, 6th Floor 3036 Limassol, Cyprus EU

R&D and Production Facilities

4 Falea Str., 3041 Agios Athanasios, Limassol, Cyprus EU

PO Box 54080, 3720 Limassol, CY Europe Tel.: +357 25 379 999 mail@firepro.com www.firepro.com

LIMITED PRODUCT WARRANTY

FirePro Systems Limited ("FirePro Systems") hereby certify that all FirePro Condensed Aerosol Fire Extinguishing Units ("FirePro Condensed Aerosol Units") are built to the industry's highest engineering and manufacturing standards, are rigorously inspected and are covered by a warranty: (i) to be free from defects in material and workmanship and (ii) to be in proper working condition. The warranty does not cover defects resulting from modification, alteration or misuse and exposure to corrosive conditions or exceptionally high temperatures.

The warranty is valid provided that the FirePro Condensed Aerosol Units have been installed by a suitably trained and authorized technician in accordance with the FirePro Systems Use Manual and the Customer records verify that the FirePro Condensed Aerosol Units have been serviced and maintained in accordance with the Use Manual.

PRODUCT DISCLAIMERS

Except as provided above FirePro Systems makes no representations or warranties of any kind, whether express or implied, statutory or otherwise for the FirePro Condensed Aerosol Fire Extinguishing units and Systems, including but not limited to warranties of merchantability, fitness for a particular purpose, of title, or of non-infringement of third party rights, including the intellectual property rights of others.

LIMITATION OF LIABILITY

In no event, regardless of cause, shall FirePro Systems be liable for any indirect, special, incidental, punitive or consequential damages of any kind, whether arising under breach of contract, tort (including negligence), strict liability or otherwise, even if advised of the possibility of such damages.

NOTE

FirePro is constantly updating its products and systems to the state of the art and therefore reserves the right to make changes in design, equipment and technology. You cannot therefore base any claims on the data, illustrations or descriptions contained in this literature.

NOTE TO READER

This Technical Prospectus is a point of reference for FirePro partners and industry associates. It provides an overview of our technology, its advantages and capabilities, as well as several technical parameters and specifications. For more detailed information on any of the FirePro products and/or the FirePro system components refer to the specific Technical Manual.

FirePro.